GRAPHTEC www.GraphtecTurkiye.com

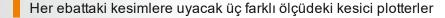


Yüksek Kalite, Yüksek Performans Kullanımı Kolay ve Diğer Programlarla Uyumlu CorelDraw'dan ve Illustrator'dan Kesim Programı CuttingMaster4 Dahil Full Özelliklere Sahip "Graphtec Studio Programı" Dahil

YENİ Profesyonel Kesici Plotter

CE6000 Plus

CE6000-40 PLUS / CE6000-60 PLUS / CE6000-120 PLUS



Baskılı işleri kesmek için yeni ve geliştirilmiş ARMS 5.0 kamera sistemi



CE6000-40 PLUS

CE6000-60 PLUS

Yeni zenginleştirilmiş yazılımlar ile iş verimliliğini artırın!

CorelDraw ve Illustrator 'dan Kesim Yapan Yazılım (Dahil) **Cutting Master 4**

Grafik Dizayn Yazılımı (Dahil)
Graphtec Pro Studio
Graphtec Studio (for Mac OS)

Gelişmiş Grafik Dizayn Yazılımı

Graphtec Pro Studio Plus



The cost/performance leading cutting plotter continues to evolve

The CE6000 Plus series is equipped with professional features such as a registration mark sensor and perforation cutting ability at a low cost. Supported software includes advanced cutting functions that improve work efficiency and productivity.



Reliable long length tracking in 5 m long*3

The new media stocker ensures a more stable media feed.

A brake system is incorporated to assist loading heavy rolls of media properly. On the CE6000-120 PLUS, the pressure of the center push roller has two settings to suit all types of media. It prevents media lifting without leaving a trace mark and provides stable long-length cutting. The optional basket improves long-length cutting even further.







Media brake on the media stocker (CE6000-60 PLUS/120 PLUS)



Basket (Option for the CE6000-60 PLUS/120 PLUS)

Three sizes to best suit your applications

The size of these three models corresponds to their mountable media widths: 484 mm (19 in.), 712 mm (28 in.), and 1346 mm (52 in.).

Create advanced cutting designs and control cutting plotters with enhanced software.

Plug-in software for Illustrator & CorelDRAW

Cutting Master 4

Cutting Master 4 is Graphtec plug-in software for Adobe Illustrator and CorelDRAW Graphics Suite.

It sends cut data to the plotter and includes a variety of functions such as: preview, registration mark creation, tool conditions, cut job settings and more. Cutting Master 4 is easy to use and enables you to get the best performance from your plotter.



Supported OS*1	Windows 10 / 8.1 / 8 / 7 Mac OS X 10.7 - macOS 10.13	Supported software*1	Adobe Illustrator CC2018/CC2017/CC2015.3/CC2014/CC/CS6/CS5/CS4 ⁷² Corel DRAW Graphics Suite 2017/X8/X7/X6/X5/X4	
At the second se				

- Editing position on media, enlarging and reducing the graphic directly within the preview windows
 Creating an outline of a letter, recognizing a line width and the overlap Output by layer or color● Insert weeding lines & borders Split large objects into smaller pieces with the tiling function
 Supports the connection and switching of multiple plotters

Graphic design software

Graphtec Pro Studio NEW Graphtec Studio

Easy-to-use application software for creating original designs. Includes enhanced functions such as auto-shapes, shading, and editing functions. It can also configure the cutting conditions and other settings on the plotter. Supports importing of EPS, Ai*3, CMX*3, and PDF*3 file types. Graphics created with other popular design software can be imported into the software.



Supported OS"	Graphtec Pro Studio	Windows 10 / 8.1 / 8 / 7
	Graphtec Studio	Mac OS X 10.6 - macOS 10.13

- Creating designs using auto-shape, various line type, etc.
 Editing text using rotate, mirror, fit-to-shape, etc.
 Auto-trace (supporting bmp, tiff, jpeg, etc. image format)
 Supports the connection and switching of multiple plotters
 Import EPS, DXF format files
- and other raster format files Output by color Insert weeding lines & borders*



automatic registration mark sensing system to support print and cut alignment.

Large, Backlit LCD screen

Clearly navigate settings of the CE6000 using its large LCD screen (240 x 128 dots) and tactile control panel. This screen is icon driven and supports 10 languages.



Easier to cut in simple operation mode!

Simple mode

Two set up menus, Simple and Normal, are available and can be chosen by the operator as desired. In the Simple operation mode, selecting the type of media also sets the necessary cutting conditions.



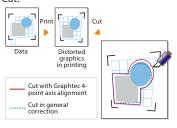
Saving cutting conditions

8 separate cutting conditions for different media types can be set and stored on the CE6000, making it easy to swtich between jobs.

Improved Print & Cut productivity with ARMS 5.0 (Advanced Registration Mark Sensing system)

4-point axis alignment

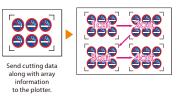
This feature compensates for any skewing and shrinking on the X and Y-axis using sophisticated algorithms. This leads to more accurate registration and improves the reliability and quality of Print & Cut.



Multiple-mark compensation

When a design is printed using the matrix copy function, the marks are read and contour cutting is repeated for each copy. It can significantly improve productivity for Print and

* This function is available when supported software is used.



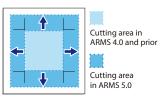
Copy with ARMS

The COPY key allows fast access for making copies of downloaded data. It also supports cutting data including the ARMS control command for processing multiple sheets without a



Expanded effective cutting area

The ARMS system expands the cutting area to include outside of the area enclosed by registration marks. This increases production efficiency by reducing media waste.



- CF6000-120 PLUS
- Carrier sheet is required for feeding the media. In the CE6000-60 PLUS and CE6000-120 PLUS Operated with Graphtec specified cutting conditions and med In long-length cutting jobs, the basket is used.

Full of functions specialized for cutting! Fit to create advanced design and more productivity


nal Advanced graphic design software

Graphtec Pro Studio Plus NEW

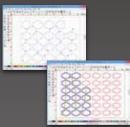
This is the enhanced edition of Graphtec Pro Studio. It is optional software with functions for improving productivity and advanced design. Additional functions include: transformation of characters and graphics, bar-code creation, nesting, directional change and changing cutting order, and more.



Power Nest (Nesting)



Changing cutting order



Serialized number, Bar-code, QR code, etc.



QR code, data matrix, bar code, etc.

- Deformation, shadow, and stripe of texts and shapes
 Spell Check
 Vectoring
 Filter for bitmap image
 Serialized number, Bar-code, QR code, etc.
 Power Nest (Nesting)
- Cutting simulation (Changing cutting order) Output by layer or color

pecifications CE6000-40 PLUS		CE6000-60 PLUS	CE6000-120 PLUS					
Configuration	Grit roller with digital servo drive system							
Maximum cutting area (W x L)	375 mm x 50 m (*1)	603 mm x 50 m (*1)	1213 mm x 50 m (*1)					
Cutting area of guaranteed accuracy (W x L)	356 mm x 2 m (*1)	584 mm x 2 m (*1)	1194 mm x 2 m (*1)					
(when using the basket)		(584 mm x 5 m) (*1)	(1194 mm x 5 m) (*1)					
Mountable media width	Min. 50 mm to max. 484 mm	Min. 50 mm to max. 712 mm	Min. 120 mm to max. 1346 mm					
Number of push rollers	2 rollers	4 rollers						
Maximum cutting speed	600 mm/s, in all directions	900 mm/s, at 45° angle	1000 mm/s, at 45° angle					
Maximum acceleration	21.2 m/s², at 45° direction 13.9 m/s², at 45° direction							
Maximum cutting force	4.41 N (450 gf) in 38 steps							
Minimum character size		ending on character font and type of media)						
Programmable resolution	GP-GL: 0.1 / 0.05 / 0.025 / 0.01 mm, HP-C	GL™: 0.025 mm						
Repeat-ability	Max. 0.1 mm in plot up to 2 m (*1)							
Mountable number of tools 1 tool								
Blade type	Supersteel	Supersteel						
Pen type	Oil-based ballpoint, Water-based fiber-tip pen							
Media type	Self-adhesive marking film (vinyl, fluorescent, reflective) excluding high-intensity reflective film, up to 0.25 mm thickness							
	Polyester film, up to 0.25mm thickness (unguaranteed accuracy)							
Perforation cutting	Yes (performed by force control)							
Interface	RS-232C, USB2.0							
Buffer memory	2 MB							
Command sets	GP-GL / HP-GLTM emulation (Set by command or auto-detect)							
Display	Graphic type LCD with back-light (240dots x 128dots), supports 10 languages							
Registration mark sensing system	Marks are scanned by an optical sensor (ARMS5.0), Segment area and Multiple marks compensation, 4-points axis alignment, Auto mark detect							
Alignment accuracy	Maximum 0.3 mm with printed image (when reading registration marks specified by this machine)							
Power source	100 to 120, 200 to 240 V AC (Auto switch), 50 / 60 Hz							
Power consumption 120 VA								
Operating environment	10 to 35 °C, 35 to 75 % R.H. (non-condensing)							
Guaranteed accuracy environment	16 to 32 °C, 35 to 70 % R.H. (non-condensing)							
External dimensions (W x D x H)	Approx. 672 x 338 x 266 mm	Approx. 900 x 593 x 1046 mm	Approx. 1541 x 736 x 1250 mm					
Weight Approx. 10.5 kg		Approx. 21 kg (including stand 8.1 kg) Approx. 40.5 kg (including stand						
Compatible OS (*2)	Windows 10 / 8.1 / 8 / 7							
		Studio: 10.6 - 10.13, Cutting Master 4: 10.7 - 10.13)						
Supported software (*3)	Cutting Master 4, Graphtec Pro Studio (f	or Windows)(*4), Graphtec Studio (for Mac), Windows of	driver, Cutting Plotter Controller					
Compatibility Standards Safety	UL / cUL, CE mark, RoHS Directive							
EMC	VCCI Class A, FCC Class A, EN55032 Class A							

^{*}The CE6000 Plus series is a product combining the CE 6000 series cutting plotter with the latest software.

^{*3:} The software can be downloaded from Graphtec website.

*4: The software can be used by downloading from the WEB site for this software according to the procedure manual.

Options						
Item	Part No.	CE6000 PlusDescription				
		40	60	120		
Stand	ST0100	-	0	-	Stand for CE6000-60	
Media catch basket	PG0100	-	0	-	Basket for CE6000-60	
	PG0101	-	-		Basket for CE6000-120	

c i:						
Supplies						
Item	Part No.	CE6000 PlusDescription Package			Package	
		40	60	120		
Cutting blade holder	PHP33-CB09N-HS		0	0	For CB09U series blade with plastic tip	1 set/pack
	PHP33-CB15N-HS	0	0	0	For CB15U series blade with plastic tip	1 set/pack
Cutting blade	CB09UB-5	0	0	0	0.9mm dia. supersteel blade	5 blades/pack
	CB09UB-K60-5	0	0	0	0.9mm dia. for cutting thin film	5 blades/pack
	CB15U-5		0	0	1.5mm dia. supersteel blade	5 blades/pack
Loupe	PM-CT-001		0	0	Checking length & quality of blade tip,	1 set/pack
					for PHP33 and PHP35 series	
Water-baced fiber-tip pen,	PHP31-FIBER	0	0	0	Pen holder for KF700 series	1 set/pack
pen holder	KF700-BK	0	0	0	Black colour pen	10 pens/pack
	KF700-RD	0	0	0	Red colour pen	10 pens/pack
	KF700-BL	0	0	0	Blue colour pen	10 pens/pack
Oil-based ballpoint pen,	PHP34-BALL	0	0	0	Pen holder for KB700-BK	1 set/pack
pen holder	KB700-BK	0	0	0	Black colour pen	10 pens/pack
Carrier sheet of media	CR09300-A3	0	0	0	A3 size, for no liner type media	2 sheets/pack
Cutting mat	CE6-CM40-2	0	-	-	For CE6000-40 PLUS	2 mats/pack
	CE6-CM60-2	-	0	-	For CE6000-60 PLUS	2 mats/pack
	CE6-CM120-2	-	-	0	For CE6000-120 PLUS	2 mats/pack

Standard accessories				
Item	QTY	Description		
Power cord	1	Cord type varies by country		
Cutting blade holder	1	PHP33-CB09N-HS for CB09 cutting blade		
Cutting blade	1	CB09UB, 0.9mm dia. supersteel blade		
Loupe	1	PM-CT-001,		
		for checking length and quality of blade tip		
Separate cutter	1	For manually cutting from sheets and rolls		
Fiber-tip pen holder	1	PHP31-FIBER for KF700 fiber-tip pen		
Water-based fiber-tip pen	1	KF700-BK (black ink)		
Carrier sheet of media(*5)	1	A3 size, 1 sheet/pack for CE6000-40		
Tray for roll media stock	1	For CE6000-40, -60(*6)		
Stand	1	For CE6000-60(*6), CE6000-120		
USB cable	1	USB cable, 2.9 m long		
DVD-ROM	1	User manual, Windows driver,		
		Plotter Controller		
Printed document	1	Quick manual, Safety manual		
*5. It is included only with CE 6000 40 BLUS				

<sup>Brand names and product names listed in this brochure are the trademarks or registered trademarks of their respective owners.
Items mentioned are subject to change without notice. For more information about product, please check the web site or contact your local representative.</sup>



For using equipment in correctly and safely . The before using it, please read the user manual and then please use it properly in accordance with the description.

To avoid an occurrence of malfunction or an electric shock by leakage, please ensure ground connection and use it in specified power source.

GRAPHTEC

A ve A Endüstriyel Teknoloji Ürünleri Makina San Tic A.Ş. Giyimkent Cad. No 128 Esenler 34235 İstanbul Türkiye T. 0212 438 38 08 M. 0542 590 70 90

Email: info@GraphtecTurkiye.com.com



^{*1:} Operated with Graphtec specified cutting condition and media. For long-length cutting, the basket is used.
*2: For more information regarding OS / application software compatibility, please check the Graphtec website or contact your local representative of Graphtec.

^{*5:} It is included only with CE 6000-40 PLUS.*6: In the CE6000-60 PLUS, either the roll media stock tray or the stand will be included depending on the order.